
### 

## Datasheet of LT-100R-20G-5P (100 Ohms Raw Cable Test Fixture Set)

# **Introduction:**



Fig 1: LT-100R-20G-5P Raw Cable Test Fixture Set



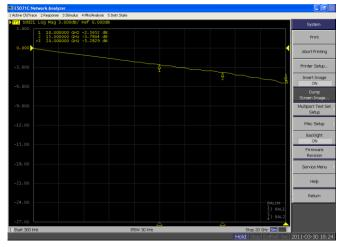
### Fig 2: LT-100R-20G-TRL (20G Raw Cable TRL Kit)

Most of the interfaces are designed by differential 100 ohms system, just like SATA, SAS, Lan, Infiniband, DVI, HDMI, SFP.. etc. The bandwidth of these interfaces is wide up to 20GHz or more. In this way, a good test fixture (Jig) for testing the raw cable with multi-AWG range becomes very important.

#### **S-Parameter Measurements:**

For S-Parameter measurements, one can do the Full 4-Port Calibration in the end of coaxial cables. Get the touch stone files of the LT-100R-20G-TRL.

De-embed it into the calibration. Then the S-Parameters can be performed.



#### Fig 3:The SDD21 of Calibration Kit

#### TDR Measurements:

For TDR Parameters, LT-100R-20G-TRLcan be used to remove the electrical length of the fixture set. Clip the raw cable then pressed on the fixture set, one can easily to get the TDR parameters.

#### Measurement implementation:

There is a twin groove for raw cable pressed. User just need put the conductors of pair contacted with the groove. Put the Yellow-Kit down and press the conductors for the measurements.



Fig 4: LT-100R-20G with DUT pressed.

Page 1 of 2


Product specifications and descriptions in this document subject to change without notice. Copyright © 2011 LiTek Technologies Printed in Taiwan



## Datasheet of LT-100R-20G-5P (100 Ohms Raw Cable Test Fixture Set)

Version 1.1

There are different covers for different AWG Raw Cable to press the pair shield. That can be used to reduce the mismatch of the pair without shield area.



#### Fig 5: Different cover for Different AWG Cable

### Features:

>>Impedance control: Differential 100 +/- 2.5 Ohms
>>Support both Un-Shielded Twist Pair (UTP) and
Shielded Twist Pair (STP) cables.
>>Intra Pair Skew: Less than 2ps for each pair.
>>Inter Pair Skew: Less than 5ps for all pairs.
>>Multi-AWG support: 24AWG ~ 40AWG.
>>Low Loss (2X Kit): Less than -6dB @20GHz. (It
means single pair loss will be less than -3dB@ 20GHz.)
>>Used for most of interfaces cable: ThunderBolt, Lan,
HDMI, DVI, SATA, USB3.0, DisplayPort, SFP,
PCI-Express Cable, ...etc.

### Standard Package:

Product Name	Description	Q'ty
LT-100R-20G-5P	5 pairs of LT-100R-20G	2 Set
	fixture in a set.	
LT-100R-20G-TRL	20G TRL Kit	1 EA

#### Option:

LT-100R-20G-TRL Kit is an option item for TRL Calibraiton. In this kit, there are Open, Short, Load, Thru and Multi Line calibration traces.

## Sales and Contact Information:

#### **Global and Taiwan area:**

Company name: LiTek Technologies Co., Ltd. Address: 4F-3, No. 18, Huanna Rd., Pingzhen City, Taoyuan County 32448, Taiwan. Tel: +886-3-4951851 Fax: +886-3-4951841 Website: <u>www.litektw.com</u> Email: <u>leo@litektw.com</u> Contact Person: Leo Lee.

#### Mainland China area:

Address: 901R, Shencai Building, Fuyong Boulevard, Fuyong Town, Bao'an District, Shenzhen, Guangdong, China 518103 Tel: +86-755-27326621 Fax: +86-755-27324763 Email: <u>thomas@litektw.com</u> Contact Person: Thomas Hung.

#### Page 2 of 2

Product specifications and descriptions in this document subject to change without notice. Copyright © 2011 LiTek Technologies Printed in Taiwan